Course Administrator: How to Delete Duplicated or Erroneous Evaluations

1. Select the Evaluation tab on the home page.

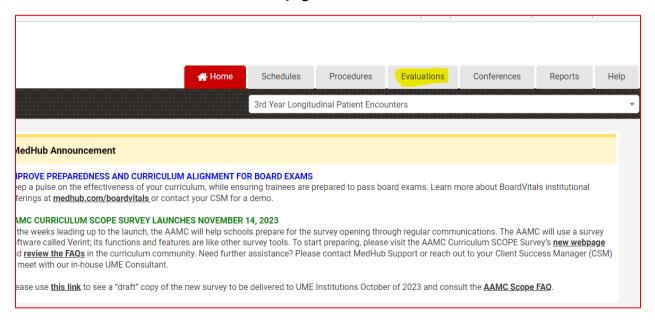


Figure 1 Evaluations Tab

2. Select the incomplete evaluations on the left side of the screen.

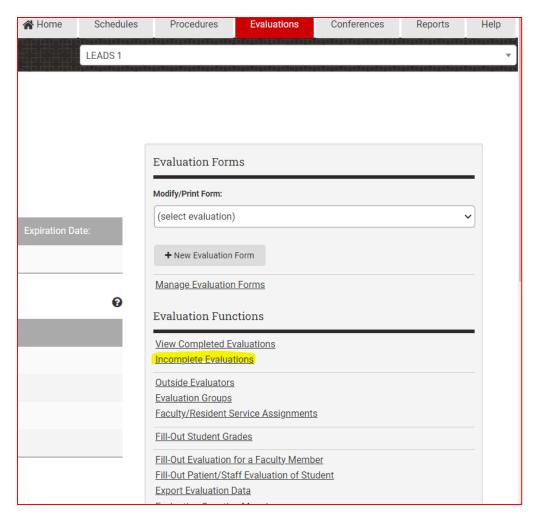


Figure 2 Incomplete Evaluations

3. To erase just one evaluation, select the box that is in line with recipient, evaluation, type, service, etc.. To erase a whole page of evaluations, select the box that is marked with the red 'x"

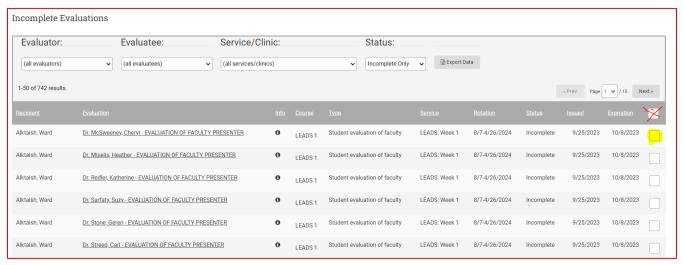


Figure 3 Selecting the evaluation(s) to delete

4. After you have selected the evaluation(s) you would like to delete, scroll to the bottom and click "remove selected" in the drop-down menu and select submit.

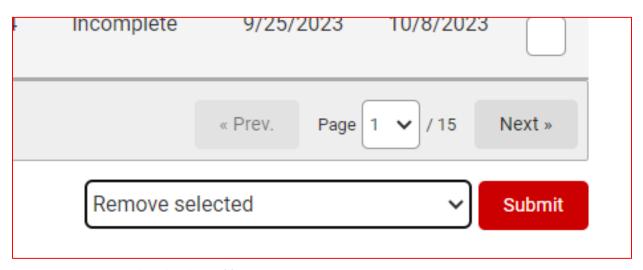


Figure 4 Removing selected evaluation(s)

5. After selecting submit, MedHub will confirm the request with the user.

Grace Morris | Educational Technologist (0) 617.358.7593 ∴ gkmorris@bu.edu

L-310 | 72 East Concord Street | Boston University Medical Campus | Boston, Massachusetts 02118

Do you need educational technology help?

edtechhelp@bu.edu|bumc.bu.edu/bumc-emc/educational-technology|617.358.1111

